

POWERVIEW® 485

4.3-inch color display capable of rich, color graphics

Fully featured standard software ready for Tier 4 and Stage V engines

Optically-bonded glare-free LCD screen for superior visibility in sunlight

Customizable I/O with RS485 serial connection

5 tactile configurable soft keys



FULL-COLOR CONTROLLER WITH RS485 CONNECTION FOR ENGINE APPLICATIONS

The PowerView 485 is a customizable, all-in-one color display and controller designed to meet the needs of modern electronic engines and equipment applications. Its rugged design offers a wide array of configurable I/O, including an RS485 serial connection, and support for both mechanical and J1939 electronic engines.

Designed to allieviate most user's need for custom programming, the PV485 comes with standard software that enables complete configuration from the unit, including out of the box support for Stage V and Tier 4 Final emission controls on compatible engines. From the display, operators can also customize gauges and parameter choices, access diagnostic tools, import and export settings to USB and more.

The display's bonded LCD can easily be viewed in full sunlight, and its rugged tactile soft keys and durable design make it a perfect solution for all types of environments and applications.

AVAILABLE IN A PANEL SOLUTION



The rugged MLC485 control panel brings the power and functionality of the PowerView® 485 into an out-of-the-box panel solution for any engine-driven application with a keyswitch and optional emergency stop.

FOR MORE INFORMATION ABOUT MLC485, VISIT: ENOVATIONCONTROLS.COM/MLC485

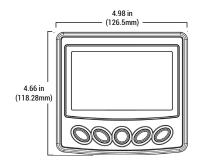


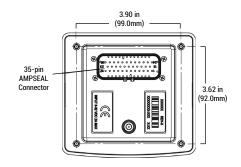


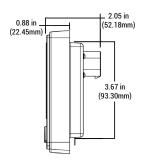
POWERVIEW® 485

PV485 DIMENSIONS

Please refer to specification below for MLC485 dimensions







PV485 SPECIFICATIONS

COMPUTING		
MICROPROCESSOR	Freescale i.MX35 32bit, 532MHz	
STORAGE	256 MB flash memory	
RAM	128 Mbytes DDR2 SDRAM	
DISPLAY		
SCREEN SIZE	4.3 inches, 109mm color transmissive TFT LCD	
RESOLUTION	WQVGA, 480 x 272 pixels, 16-bit color	
BRIGHTNESS	900-1000 cd/m²	
HARDWARE		
KEYPAD	5 soft keys	
REAL TIME CLOCK	Available with battery backup	
CONNECTORS	(1) 35-pin AMPSEAL connector (AMP 776231-1)	
ELECTRICAL		
OPERATING VOLTAGE	6 to 32 VDC protected against reversed polarity and load-dump	
INPUTS	(4) Analog 0–5 VDC, 4–20 mA (2) Analog, battery voltage (3) Discrete digital (1) Frequency In (2Hz - 10kHZ), 5Vpk-pk min, 49Vpk-pk max	
OUTPUTS	(4) 500 mA switched low-side (1) Analog 0-5 VDC	
INCLUDED SOFTWARE		
LANGUAGES	English, French, German, Italian, Spanish	

▲ WARNING: This product can expose you to chemicals including lead, which is known to the State of California to cause cancer. For more information, go to www.P65Warnings.ca.gov.

COMMUNICATION		
CAN	(1) CAN 2.0B according to ISO 11898-2, J1939 and proprietary messaging	
SERIAL	RS-485: 1 MODBUS® Master/Slave port, PVA gages	
USB	USB 2.0 full speed host for programming	
-	COD 2.0 run opecu noctrot programming	

ENVIRONMENTAL		
OPERATING TEMPERATURE	-40 to +85°C (-40 to 185°F)	
STORAGE TEMPERATURE	-40 to +85°C (-40 to 185°F)	
PROTECTION	IP67, front and back	
VIBRATION	Random vibration, 7.86 Grms (5-2000 hz), 3 axes	
SHOCK	± 50G in 3 axes	
EMC/EMI	SAE J1113 or customer-specified (CE) - EN61000-6-2, EN12895, ISO 13766	
CASE	Polycarbonate / ABS	

MLC485 SPECIFICATIONS

HARDWARE		
DIMENSIONS	9.39 x 6.06 x 5.13 in (238 x 154 x 130 mm)	
KEYSWITCH	Included	
EMERGENCY STOP	Optional	
ENVIRONMENTAL		
ENCLOSURE	Powder-coated cold rolled steel	

FOR MODEL & PART INFORMATION

FOR MANUAL & SUPPORT DOCUMENTS

FOR SUPPORT & WARRANTY

ENOVATIONCONTROLS.COM/PV485 & ENOVATIONCONTROLS.COM/MLC485

SUPPORT.ENOVATIONCONTROLS.COM

ENOVATIONCONTROLS.COM/SUPPORT

SALES CONTACT



CONTACT

 sales@enovationcontrols.com +1 918.317.4100

CORPORATE HEADQUARTERS

5311 S 122nd E Ave Tulsa, Oklahoma, USA 74146

United States • United Kingdom • India • China

